
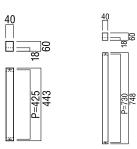
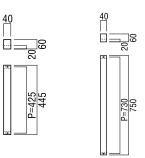
## MEDIUM ENTRY PULLS by Elmes of Japan







## **G685**

base material Stainless Steel

available finish Hairline Stainless Steel (H) Polished Stainless Polished (P)

available sizes (mm) Length 443, Centres 425 Length 748, Centres 730

fixing hole sizes Door 10mm, Glass 12mm

specification code G685 - 443 - finish G685 - 748 - finish

## **G685**

base material Brass

available finish Polished Brass (PB)

available sizes (mm) Length 445, Centres 425 Length 750, Centres 730

fixing hole sizes Door 10mm, Glass 12mm

**specification code** G685 - 445 - PB G685 - 750 - PB