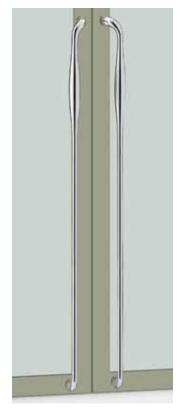



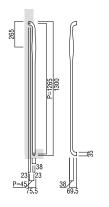
SEMI-LONG ENTRY PULLS by Elmes of Japan

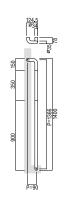














T3305

base material Stainless Steel

available finish Polished Stainless (P)

Australian handing Australian Left Hand (L) Australian Right Hand (R)

available sizes (mm) Length 1300, Centres 1265

fixing hole sizes Door 10mm, Glass 16mm

specification code T3305 - 1300 - P - L T3305 - 1300 - P - R

T2638

base material Stainless Steel

available finish Hairline and Polished Stainless (S)

Australian handing Australian Left Hand (L) Australian Right Hand (R)

available sizes (mm) Length 1400, Centres 1366

fixing hole sizes Door 10mm, Glass 16mm

specification code T2638 - 1300 - S - L T2638 - 1300 - S - R

T7036

base material Stainless Steel, Brass

available finish Polished Stainless (PS) Polished Brass (PB)

Australian handing Australian Left Hand (L) Australian Right Hand (R)

available sizes (mm) Length 1300, Centres 1273

fixing hole sizes Door 10mm, Glass 16mm

specification code T7036 - 1300 - finish - L T7036 - 1300 - finish - R