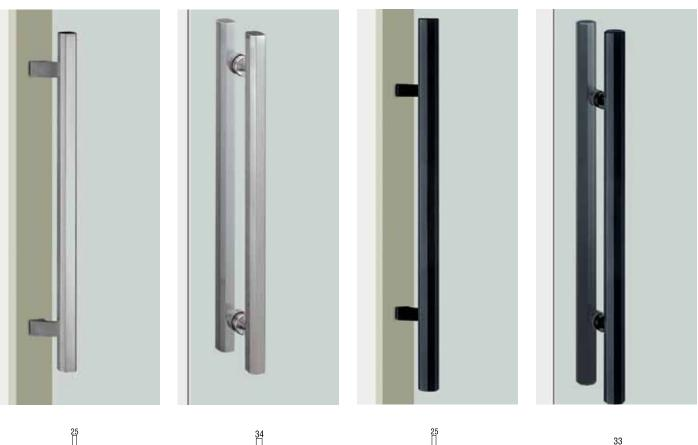
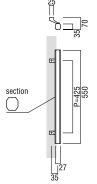
MEDIUM ENTRY PULLS by Elmes of Japan





T330

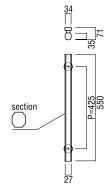
base material Stainless Steel

available finish Hairline Stainless Steel (H)

available sizes (mm) Length 550, Centres 425

fixing hole sizes Door 8mm, Glass 12mm

specification code T330 - 700 - H



G330

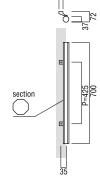
base material Stainless Steel

<mark>available finish</mark> Hairline Stainless Steel (H)

available sizes (mm) Length 550, Centres 425

fixing hole sizes Door 10mm, Glass 16mm

specification code G330 - 550 - H



T380

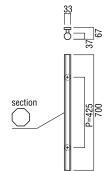
base material Copper

available finish Oxidized, Black & Brass, Oxidized Black legs (B)

available sizes (mm) Length 700, Centres 425

fixing hole sizes Door 10mm, Glass 16mm

specification code T380 - 700 - B



G380

base material Copper

available finish Oxidized, Black & Brass, Oxidized Black legs (B)

available sizes (mm) Length 700, Centres 425

fixing hole sizes Door 10mm, Glass 16mm

specification code G380 - 700 - B