

MEDIUM ENTRY PULLS by Elmes of Japan





T685

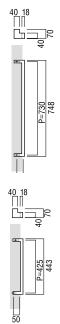
base material Stainless Steel

available finish Hairline Stainless Steel (H) Polished Stainless Polished (P)

available sizes (mm) Length 443, Centres 425 Length 748, Centres 730

fixing hole sizes Door 10mm, Glass 12mm

specification code T685 - 443 - finish T685 - 748 - finish



T685

base material Brass

available finish Polished Brass (PB)

available sizes (mm) Length 445, Centres 425 Length 750, Centres 730

fixing hole sizes Door 10mm, Glass 12mm

specification code T685 - 445 - PB T685 - 750 - PB

